


# Self-Propelled Telescopic Booms

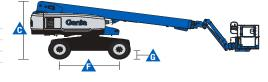
S®-65 XC™

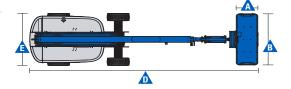
# **Specifications**

Models	S-65 XC	
Measurements	Metric	US
Norking height maximum*	21.81 m	71 ft
Platform height maximum	19.81 m	65 ft
orizontal reach maximum	16.51 m	54 ft 2 in
elow ground reach	2.65 m	8 ft 8 in
Platform length	0.91 m	3 ft
Platform width	2.44 m	8 ft
Height - stowed	2.81 m	9 ft 3 in
Length - stowed	9.76 m	32 ft
Length, transport (jib tucked under)	7.80 m	25 ft 7 in
Width	2.49 m	8 ft 2 in
Wheelbase	2.50 m	8 ft 2 in
Ground clearance - center	0.41 m	16.3 in
Productivity  Maximum lift capacity - unrestricted	300 kg	660 lbs
- restricted	454 ka	1.000 lbs
atform rotation	160°	160°
ertical jib rotation	133° (+ 79°	° /- 54°)
rntable rotation	360° continuous	
ırntable tailswing	1.41 m	4 ft 7.5 in
ive speed - stowed	4.8 km/h	3.0 mph
- raised/extended	0.3 m/s	1 ft/s
radeability - stowed**	45%	45%
rning radius - inside	2.40 m	7 ft 9 in
- outside	5.50 m	18 ft 2 in
ntrols	12V DC proportional	
rres	355/55D 625	
Power		
ower source	Deutz D2011L03i, 48 hp (36 kW)	
uxiliary power unit	12V DC	12V DC
ydraulic tank capacity	170 L	45 gal
iel tank capacity - diesel	132 L	35 gal
Veight***		
WD	11,673 kg	25,733 lbs
Standards Compliance	AS 1418.10	

### Range of Motion S-65 XC











<sup>\*</sup> The metric equivalent of working height adds 2 m to platform height. U.S. adds 6 ft to platform height.

<sup>\*\*\*</sup> Weight will vary depending on options and/or country standards.



# Self-Propelled Telescopic Booms

S®-65 XC™

## **Features**

### Standard Features

### Measurements

- 21.81 m (71 ft) working height
- 16.51 m (54 ft 2 in) horizontal reach
- 300 kg (660 lb) unrestricted and 454 kg (1,000 lb) restricted lift capacity

### **Productivity**

- Automatic envelope control
- Self-leveling platform
- 160° hydraulic platform rotation
- Thumb rocker steering
- Proportional joystick controls
- · Hydraulic oil cooler
- Drive enable system
- · Chassis tilt drive function cut-out
- Horn
- Hour meter
- Descent and tilt alarm
- Flashing beacon & travel alarm
- 360° continuous turntable rotation
- Positive traction drive
- Two speed wheel motors
- On board full diagnostics and engine monitoring display
- Telematics ready connector
- Lift Guard™ Contact Alarm
- Work tray
- · Lockable platform control box cover

### Power

- 7.5 kW generator 240 V / 50 Hz
- 12 V DC auxiliary power
- Anti-restart engine protection
- Auto engine fault shutdown
- Intake air heater
- Engine gauge package

### Jib

• 1.52 m (5 ft) jib

### Drive

• 4 x 4

### Axle

• Active oscillation (standard)

### **Platform**

 2.44 m (8 ft) tri-entry platform with side swing gate

### **Engine**

• Deutz diesel 48 hp (36 kW)

# Contract Con

### Options & Accessories

### **Productivity Options**

- Half mesh platform inserts with side swing gate
- Airline to platform
- Work light package
- Biodegradable hydraulic oil
- Panel cradle package
- Pipe cradle
- Operator Protective Structure

### **Power Options**

· Diesel catalytic purifier muffler

### Tyre Options

- Rough terrain foam-filled (optional on Tyres)
- Rough terrain non-marking foam-filled (standard on Tyres)